Features Elegance 80

- Complete Vanity Unit Available in 4 Finishes
- Free standing installation with 4 legs in bright chrome
- Two soft close drawers; one soft close door with 105 degree opening capability
- Includes integrated sink and vanity top in ceramic white
- Sink with faucet hole and overflow
- Fully Assembled
- Structure and front made of engineered wood textured in high gloss lacquered colors
- Handle integrated in front of furniture
- Hidden hanging bracket directly assembled with great resistance and depth regulations
- Made in Spain



## SKU# | Option:

- Elegance 80 WG | Glossy White
- Elegance 80 AN | Anthracite
- Elegance 80 SG | Sandy Grey
- Elegance 80 WE | Wenge

#### **Finishes**

Glossy White

Anthracite

Sandy Grey

Wenge

Collection Elegance Model | Elegance 80 Dimensions Metric

1 inch = 2.54 cm 1 inch = 25.4 mm



1051 Lea Drive - Collegeville, PA 19426 Tel. 215 513 9400 - Fax 610 831 0215

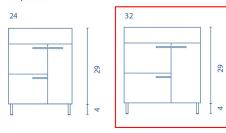
www.wsbathcollections.com - info@wsbathcollectins.com

# **Product Specs Sheets**

## **ELEGANCE**

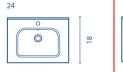
#### **UNIT**

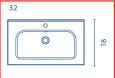
#### Depth 18



#### **WASHBASIN**

#### Slim





#### **TECHNICAL INFORMATION**

STRUCTURE: High gloss lacquered 5/8 in. board and melamine 5/8 in. board

FRONT: High gloss lacquered 5/8 in. board and melamine 5/8 in. board

HANDLE: Sandy grey - Matt white finish / Essence wenge - Matt black finish /

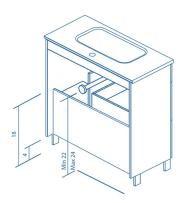
White - Metallic bright chrome finish.

HINGE: 105° opening, Ø 1 in. cap, easy assembly and soft closing system.

PIEDS: ABS, metallic in the finish of the handle.

TUBE DEPTH: Tube depth  $2^{3/4}$  in.

#### SIPHON PLACEMENT





Collection

Elegance

Model | Elegance 80 Dimensions Metric

1 inch = 2.54 cm 1 inch = 25.4 mm



1051 Lea Drive - Collegeville, PA 19426
Tel. 215 513 9400 - Fax 610 831 0215
www.wsbathcollections.com - info@wsbathcollectins.com

We recommend the following items that work with your sink.

## **TRAPS**



WSBC 53922 Our best seller

### **DRAINS**



WSBC 53991 Push waste drain (click clack) with overflow

## **MOUNTING HARDWARE**

#### Wall-mount installation Vessel/ countertop installation





Bolts

Silicone (optional)